FRANCE – THAILAND

Scientific impact of the programme SIAM (2007-2020)

MESRI-DAEI / MEAE

2020

http://www.enseignementsup-recherche.gouv.fr



GENERAL PRESENTATION OF THE PROGRAMME

Creation: 2007

The purpose of this programme is to develop excellence scientific and technological exchanges between the French and Thai laboratories, by promoting new scientific collaborations and integrating in the projects young researchers and PhD students.

Total budget (France + Thailand): around 350 000 € / year

- >> including budget from the French part : around 175 000 € / year
- >> including budget from the Thai part : around 175 000 € / year

Average budget per project (France + Thailand) : around 17 500 € / year

Number of new funded projects per year: around 10

From 2007-2020:

499 applications submitted

144 projects funded



DATA SOURCES

Campus France (2007-2020)

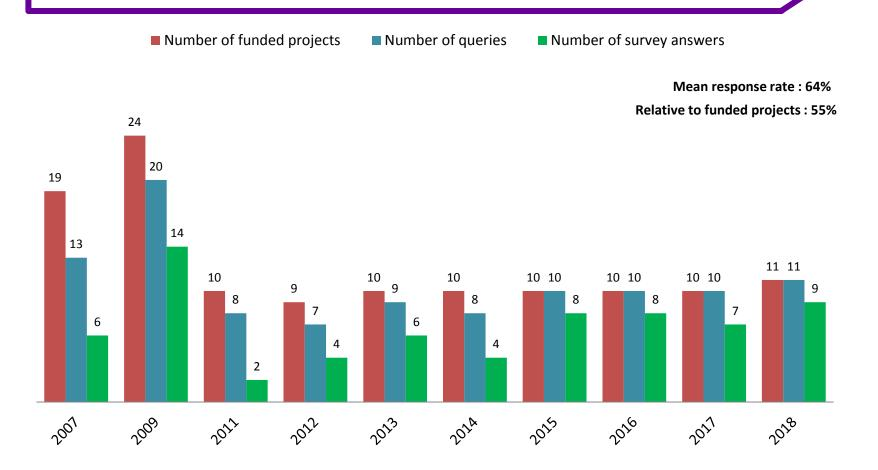
- Information about the PHC Siam applications
- List of mobilities (from France to Thailand and from Thailand to France)

Survey (2007-2018)

- Target: French Principal Investigators of selected projects between 2007 and 2018
- Survey duration: 6 weeks between May and June 2020
- 64% response ratio (68 respondents for 106 queries)



Average response rate to the survey: 64 % (68 answers)



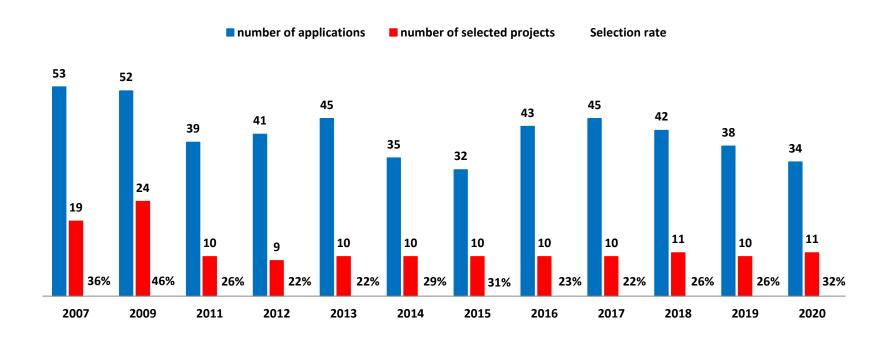
123 funded projects between 2007 and 2018, 106 valid email adresses



2007-2020 Key Points

NUMBER OF APPLICATIONS AND SELECTION RATE

Average selection rate from 2007-2020: 29%





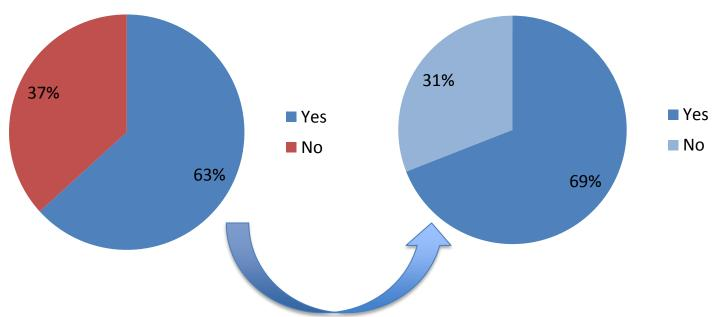
Persistent decrease in the number of applications since 2017



BEFORE THE SIAM PROJECT (1/2)

Did you already cooperate with Thailand in the past?

If yes, was it with the same partner?



Data from 68 responses

Data from 42 responses



BEFORE THE SIAM PROJECT (2/2)

Data from 53 responses

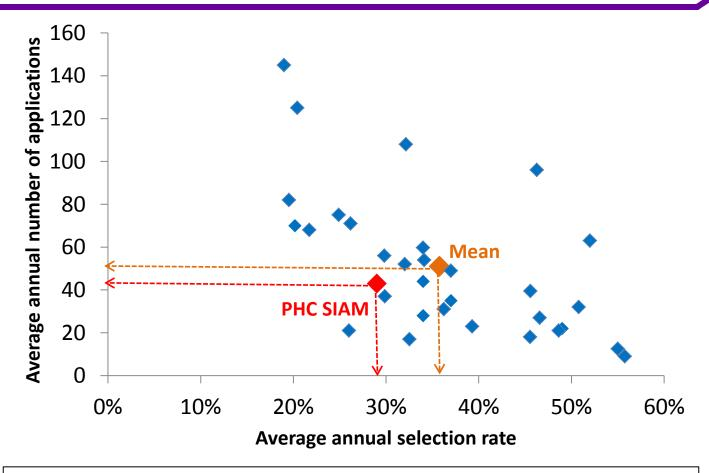
With which scientific collaboration programme ?	
PHC Siam	28%
Co-funding with Thai institutions	25%
BGF (French government grants)	9%
PhD or postdoc fundings	8%
CNRS fundings	6%
Private sector	6%
Others	6%
ANR (French National Research Agency)	4%
BioAsie programme	4%
IFRD (International Foundation for Research and Development)	4%
European FP7	2%

Plus 50 previous cooperations based on other exchanges (co-publication, meetings, joint PhD...)



NUMBER OF APPLICATIONS VS SELECTION RATE

(COMPARISON BETWEEN 32 DIFFERENT BILATERAL PROGRAMMES)

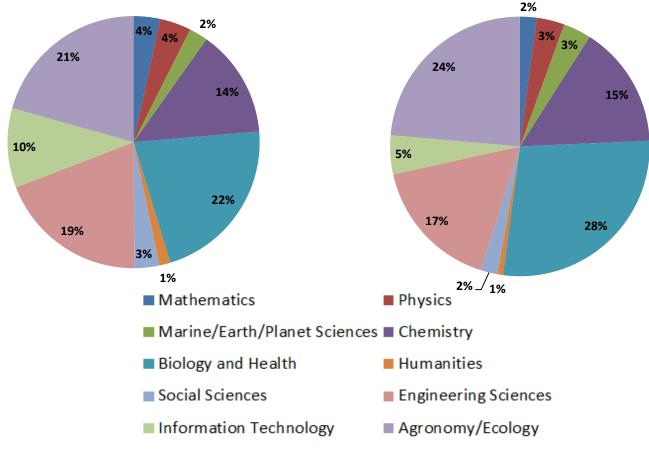


Average selection rate for 2007-2018 : 29% vs 36% mean Average number of applications 2007-2018 : 43 vs 51 mean



SCIENTIFIC DOMAINS OF PROJECTS

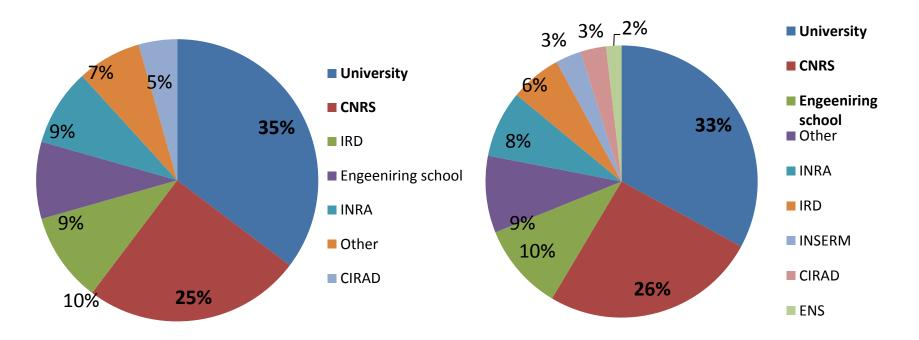




FRENCH PARTICIPATING INSTITUTIONS

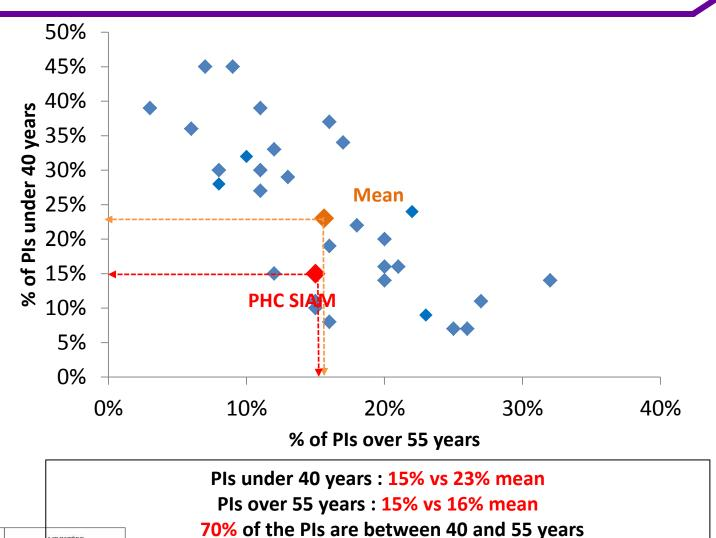
PI's employers

Laboratories authorities



AGE OF PRINCIPAL INVESTIGATORS (PI)

(COMPARISON BETWEEN 32 DIFFERENT BILATERAL PROGRAMMES)

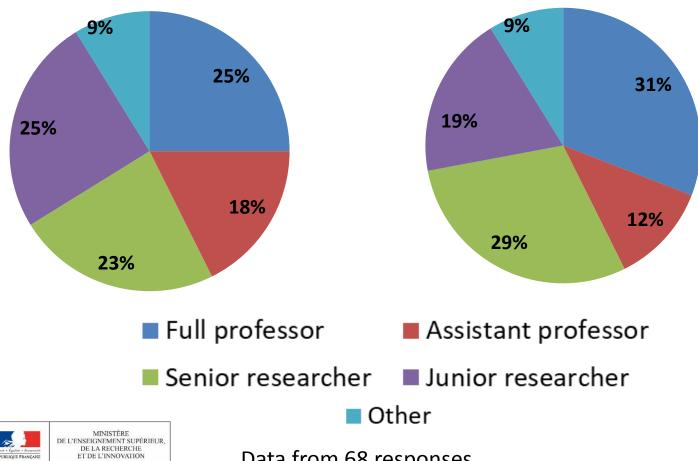




FRENCH PIS (PRINCIPAL INVESTIGATORS): STATUS

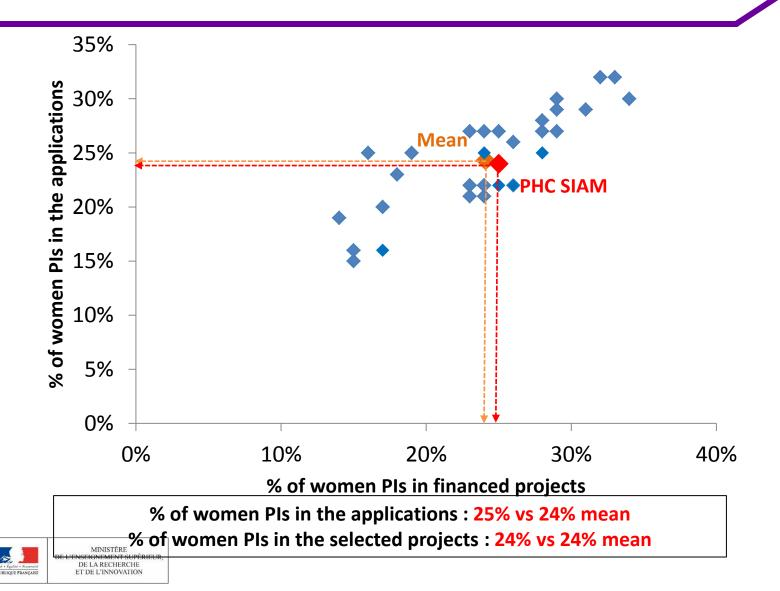
Previous professional status (at the beginning of the project)

Current professional status



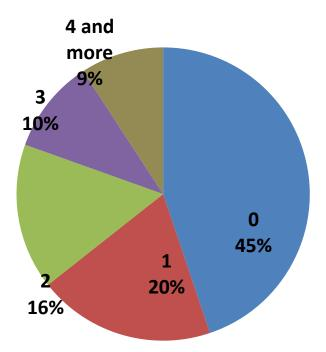
IMPLICATION OF WOMEN (FRANCE)

(COMPARISON BETWEEN 32 DIFFERENT BILATERAL PROGRAMMES)



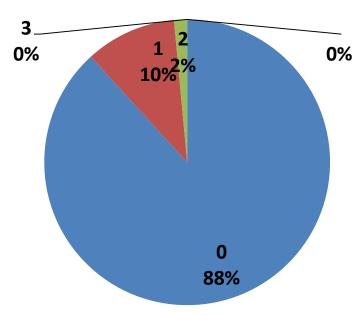
PARTICIPATION OF FRENCH YOUNG RESEARCHERS

Number of PhD students



43% of projects involve at least one PhD student

Number of postdoctoral researchers



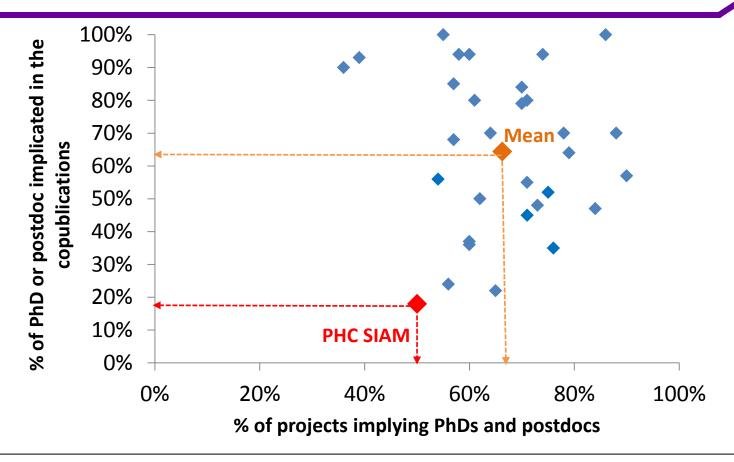
12% of projects involve at least one post-doctoral researcher

Data from 67 responses



IMPLICATION OF YOUNG RESEARCHERS

(COMPARISON BETWEEN 32 DIFFERENT BILATERAL PROGRAMMES)



% of projects implying young researchers : 50% vs 67% mean % of PhD or postdoc implicated in the copublications : 18% vs 64% mean

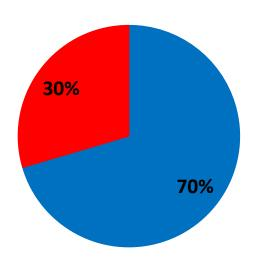


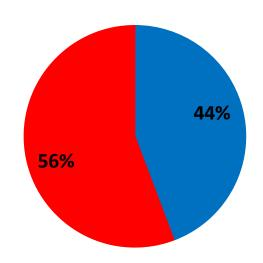
MOBILITY

MOBILITY: GENDER DISTRIBUTION

France → Thailand



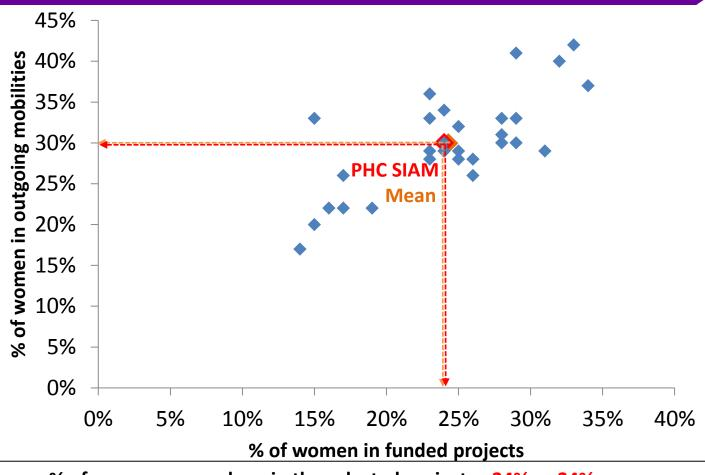




■ Men
■ Women

WOMEN MOBILITY FRANCE – THAILAND

(COMPARISON BETWEEN 32 DIFFERENT BILATERAL PROGRAMMES)

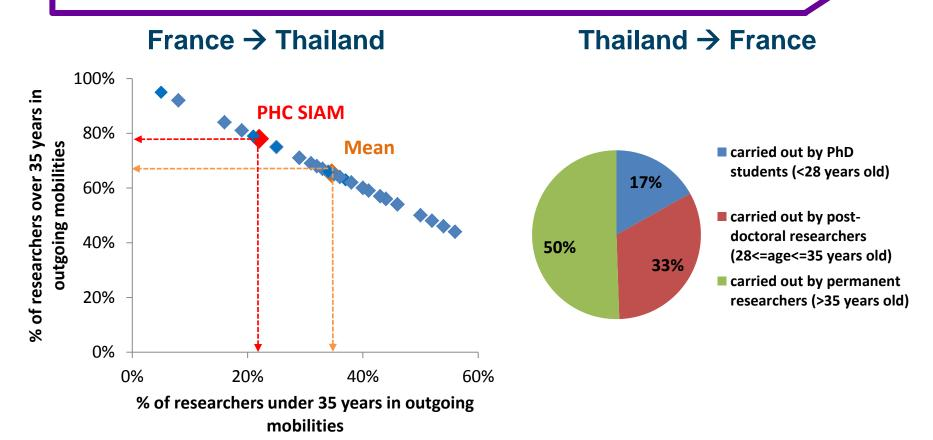


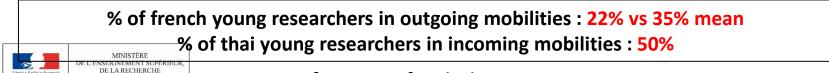
% of women researchers in the selected projects: 24% vs 24% mean % of women researchers in outgoing mobilities: 30% vs 30% mean



YOUNG RESEARCHERS MOBILITY FRANCE – THAILAND

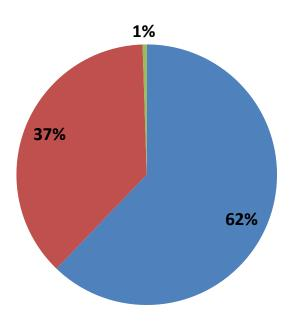
(COMPARISON BETWEEN 32 DIFFERENT BILATERAL PROGRAMMES)



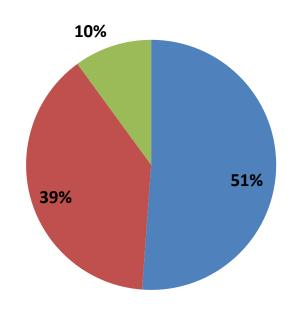


MOBILITY: DURATION

France → Thailand



Thailand → France



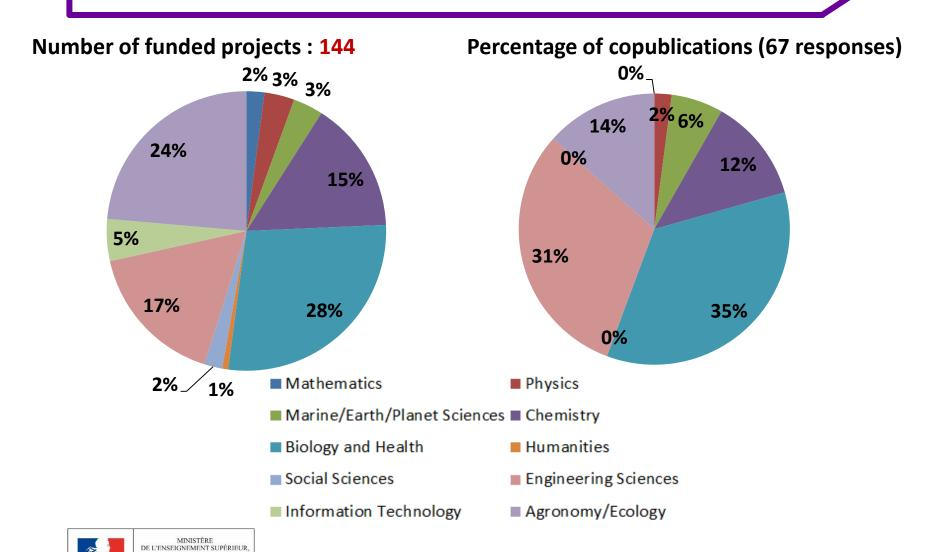
- < 15 days</p>
- between 15 days and 3 months
- > 3 months

MINISTÈRE
DE L'ENSEIGNEMENT SUPÉRIEUR,
DE LA RECHERCHE
ET DE L'INNOVATION

Data from 144 funded projects

SCIENTIFIC PRODUCTION

SCIENTIFIC OUTPUT (1/2)



DE LA RECHERCHE

SCIENTIFIC OUTPUT (2/2)

Data from 68 funded projects

	Number of financed projects in the survey	Average number of co-publications per project
Mathematics	2	0
Physics	1	2
Marine/Earth/Planet Sciences	3	2
Chemistry	11	1,1
Biology and Health	18	1,9
Humanities	1	0
Social Sciences	1	0
Engineering Sciences	10	3
Information Technology	4	0
Agronomy / Ecology	17	0,8
TOTAL	68	1,4

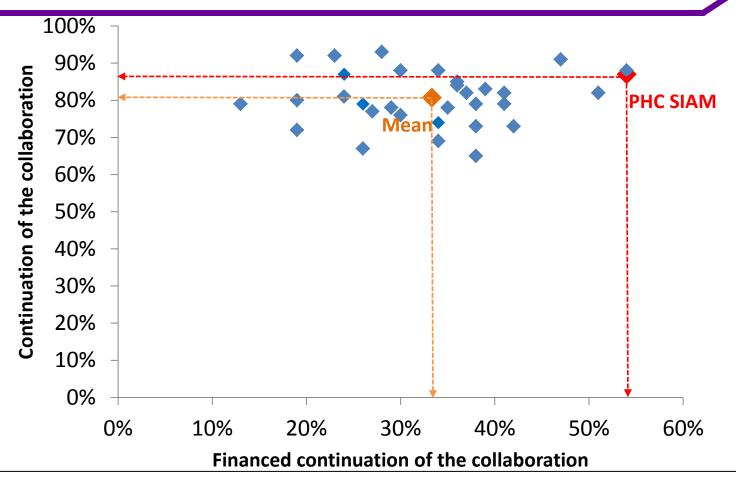
Overall average annual number of copublications per project : 0,70 vs 0,93 mean

34% of funded projects led to one co-publication at least 36% of copublications include at least 1 PhD or PostDoc



WHAT HAPPENS AFTER A PHC SIAM PROJECT ?

CONTINUATION OF THE COLLABORATION (1/5) (COMPARISON BETWEEN 32 DIFFERENT BILATERAL PROGRAMMES)



Continuation of the collaboration: 87% vs 81% mean

Continuation of the collaboration with other sources of subvention: 54% vs 33% mean



CONTINUATION OF THE COLLABORATION (2/5)

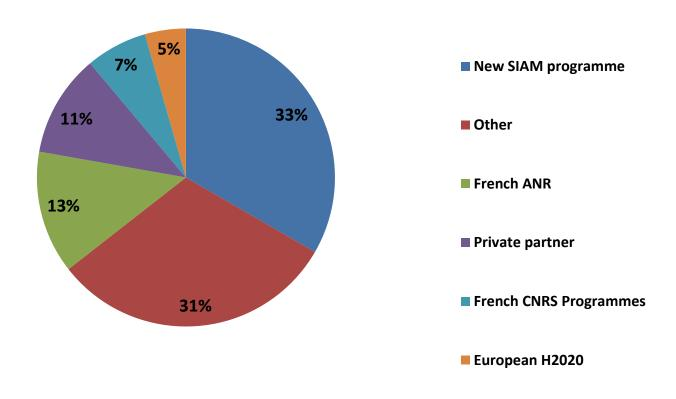
87% of the collaborations continued after the Siam project

Which activities?	
Co-publications	72%
Collaborative research	71%
Researchers mobility	52%
PhD mobility	43%
Joint participation to PhD thesis jury	38%
Joint participation to conferences	36%
Co-organisation of scientific events	29%
Others	17%
Joint diplomas (Master, PhD)	5%



CONTINUATION OF THE COLLABORATION (3/5)

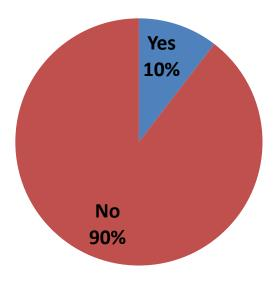
What kind of funded collaborations after the Siam project?





CONTINUATION OF THE COLLABORATION (4/5)

Has the Siam project led to the set-up of joint structures?

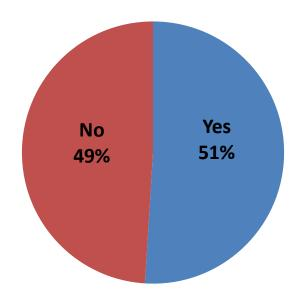


- 2 International Mixed Laboratories (LMI)
- 1 CNRS International Research Network (IRN)
- 3 Associated Young Teams (IRD)



CONTINUATION OF THE COLLABORATION (5/5)

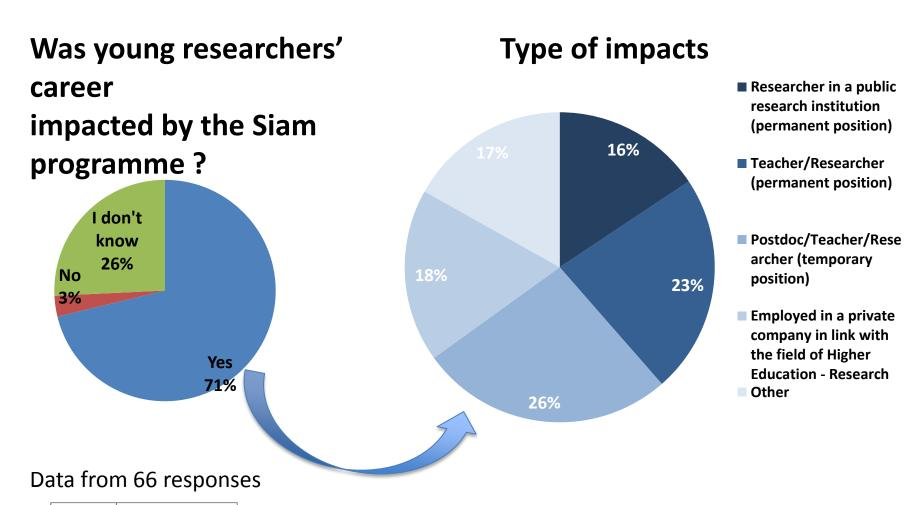
Has the French-Thai collaboration involved new partners?



For a total of 38 new partners from 14 different countries

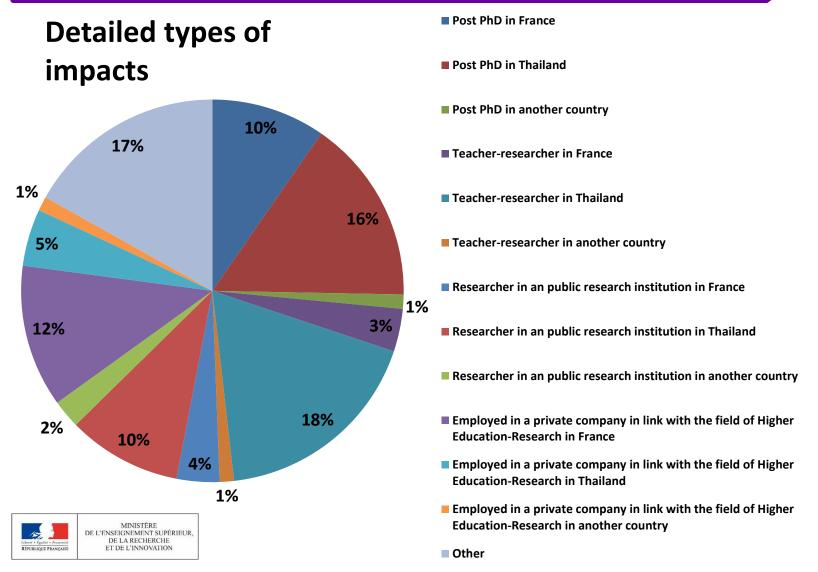


IMPACT ON YOUNG RESEARCHERS' CAREER (1/2)



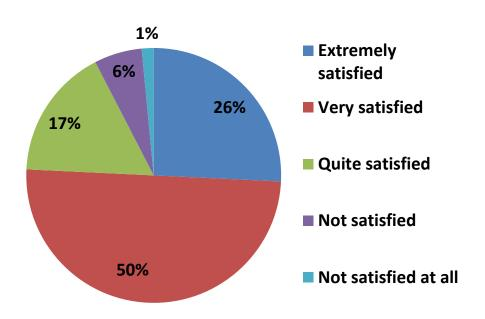
DE L'ENSEIGNEMENT SUPÉRIEUR, DE LA RECHERCHE Data from 47 positive responses for a total of 83 young researchers

IMPACT ON YOUNG RESEARCHERS' CAREER (2/2)



GENERAL OPINION OF FRENCH PIS ON THE PROGRAMME

93% of French principal investigators are satisfied





Data from 113 responses



GENERAL OPINION OF FRENCH PIS ON THE PROGRAMME (2/3) POSITIVE COMMENTS



SURVEY OF 66 FUNDED PROJECTS

Strengths of this program	Number of occurencies (out of 451)	% (out of 66)
Allows the mobility of the researchers	58	85%
Allows an international scientific collaboration	57	84%
Allows the training of the young researchers	47	69%
Allows exchanges which allow a scientific production	41	60%
Allows a knowledge of the country partner	38	56%
Simplicity of the application process	35	51%
Easy implementation (administrative flexibility)	34	50%
Financial means sufficient for the expenditure of mobility	27	40%
Good scientific appreciation compared to the financial investment	25	37%
Is used as starting for raising other funds	21	31%
Financial autonomy towards your institution	20	29%
Duration of mobilities adapted to the needs	17	25%
Sufficiently long duration of the projects	15	22%
Timetable for implementation	9	13%
Transparency of the methods for selecting the projects	5	7%
Others	2	3%
No strenght point	0	0%
Total number of occurencies	451	

GENERAL OPINION OF FRENCH PIS ON THE PROGRAMME (3/3) NEGATIVE COMMENTS



SURVEY OF 66 FUNDED PROJECTS

Weaknesses of this program	Number of occurencies (out of 171)	% (out of 66)
No funding of the operation and capital expenditures	39	57%
Too short duration of the projects	31	46%
Difficult perpetuation of collaboration	20	29%
Lack of transparency on the methods of projects selection	15	22%
Too short duration of mobilities	12	18%
Other	9	13%
Financial means insufficient for the expenditure of mobility (per diem)	8	12%
No weakness	6	9%
Insufficient communication on the evaluation's results	6	9%
Financial means insufficient for the expenditure of mobility (transport)	5	7%
Too low number of mobilities	5	7%
Administrative heaviness of the missions management	5	7%
Heaviness of the process of applications	3	4%
Flexibility of the programme for actions co-financed with the partner	3	4%
Financial autonomy towards your institution	2	3%
Timetable for implementation	2	3%
Too long duration of mobilities	0	0%
Number of occurencies	171	

PRELIMINARY CONCLUSIONS

Preliminary conclusions suggest that the funding scheme has efficiently contributed to create (or to maintain) fruitful and long-term cooperation, despite the relatively low financial support, which is to be considered as "seed money".



Participation of women PIs in the mean but could be encouraged Mobilities of young Thai researchers (50%)
High percentage of new fundings after a Siam Project (54%)

Siam programme initiates only 37% of new collaborations 66% of funded projects with no co-publications and scientific production below the mean (0,70 vs 0,93)



Insufficient implication of french young researchers in the scientific production (18% vs general mean 64%) and outgoing mobilities (22% vs general mean 35%)
Only 36% of co-publications include at least one young researcher
Tow low implication of both PhDs (43% vs general mean : 65%) and postdocs (12% vs general mean : 23%)

Quite low percentage of young PIs (15%) as compared to the mean of 23%



PRELIMINARY RECOMMENDATIONS

RECOMMENDATIONS

- Promote more new cooperations
- Promote co-publications
- Encourage PIs to increase the implication of young researchers in the publications and the mobilities
- Increase the participation of young researchers in the projects
- Encourage women researchers to apply
- Encourage young Pls to apply
- Consider a "SIAM +" programme to help PIs at the end of their financing to develop a European application?



French national ministries (MESRI / MEAE) will provide a complete analysis of the survey. It will be sent to the recipients of the funding and participants in this symposium.

CONTACTS

robert.gardette@recherche.gouv.fr camille.brugier@recherche.gouv.fr thanh-truc.vu@recherche.gouv.fr christophe.delacourt@recherche.gouv.fr

Thank you for your attention

