

http://www.enseignementsup-recherche.gouv.fr





Creation: 2003

- The purpose of this programme is to develop excellence scientific and technological exchanges between the French and Estonian laboratories, by promoting new scientific collaborations and integrating in the projects young researchers and PhD students.
- Total budget (France + Estonia): around 46 000 € / year >> including budget from the French part : 23 000 € / year >> including budget from the Estonian part : 23 000 € / year
- Average budget per project (France + Estonia) : 7 667 € / year
- Number of new projects submitted per year : around 12
- Number of new projects funded per year : around 7



- From 2005-2015 :
- 75 applications submitted
- **41** projects funded



DATA SOURCES

Campus France

- Information about the PHC Parrot applications
- List of mobilities (from France to Estonia)

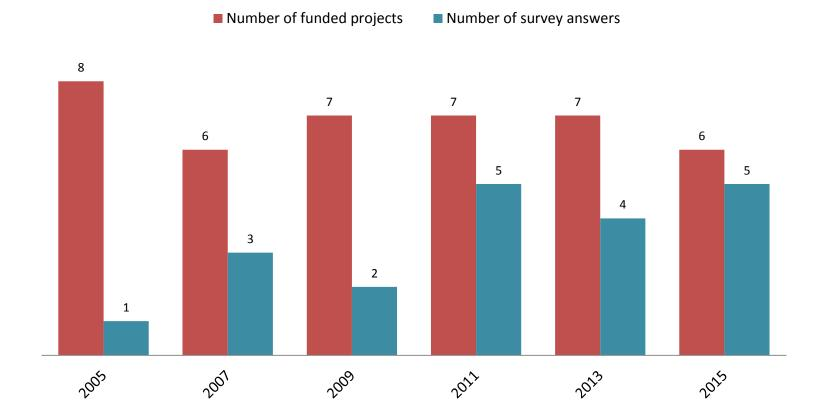
Survey

- Target : French Principal Investigators of selected projects between 2005 and 2015
- Survey duration : 7 weeks between November 2016 and January 2017
- **50%** response ratio (20 respondents for 40 sollicitations)



ANSWERS TO THE SURVEY

Average response rate to the survey : 50 % (20 answers)





2005-2015 Key Points

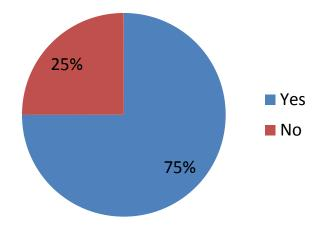


MINISTÈRE DE L'ENSEIGNEMENT SUPÉRIEUR, DE LA RECHERCHE ET DE L'INNOVATION



BEFORE THE PARROT PROJECT (1/2)

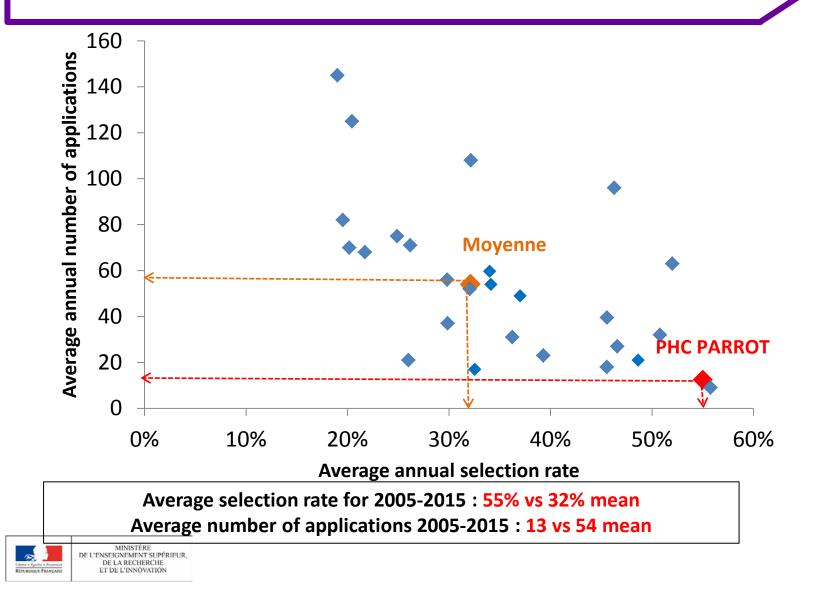
Did you already cooperate with Estonia in the past ?





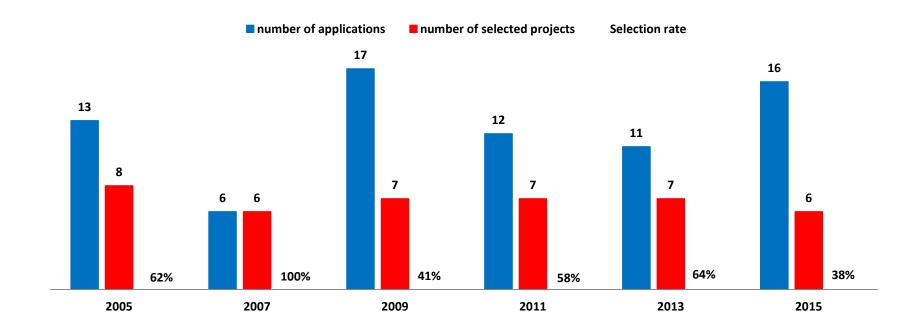


NUMBER OF APPLICATIONS VS SELECTION RATE (COMPARISON BETWEEN 27 DIFFERENT BILATERAL PROGRAMMES)



NUMBER OF APPLICATIONS AND SELECTION RATE

Average selection rate from 2005-2015: 55 %

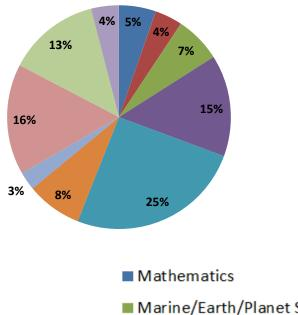


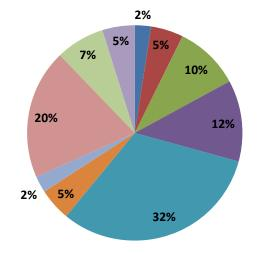


SCIENTIFIC DOMAINS OF PROJECTS

Number of applications : 75

Number of funded projects : 41





- Physics
- Marine/Earth/Planet Sciences Chemistry
- Biology and Health
- Social Sciences

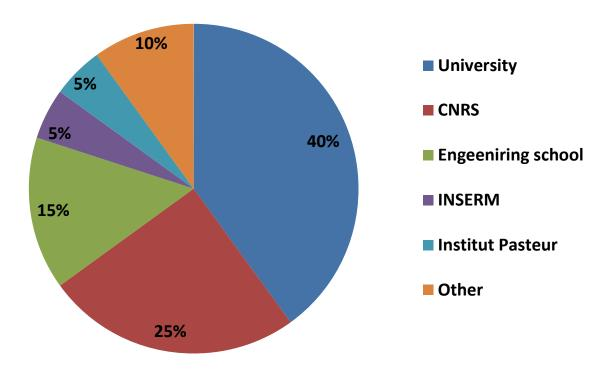
- Humanities Engineering Sciences
- Information Technology
- Agronomy/Ecology





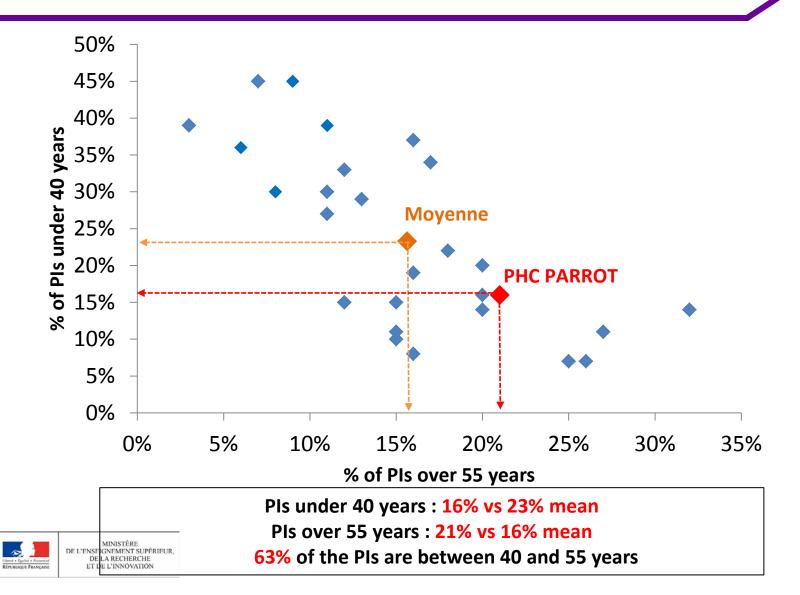
FRENCH PARTICIPATING INSTITUTIONS

Laboratories authorities





AGE OF PRINCIPAL INVESTIGATORS (PI) (COMPARISON BETWEEN 27 DIFFERENT BILATERAL PROGRAMMES)

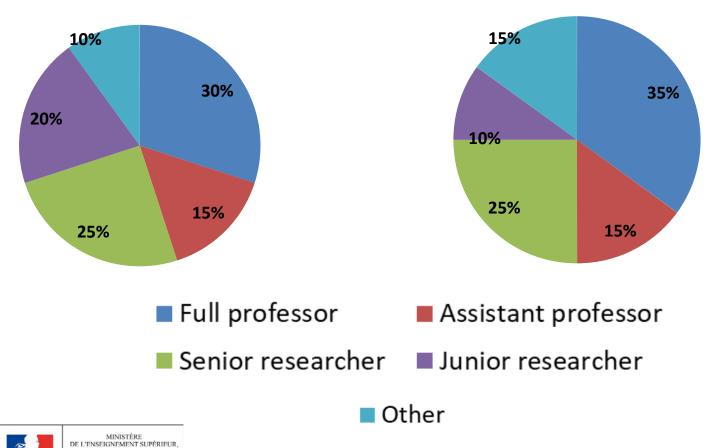




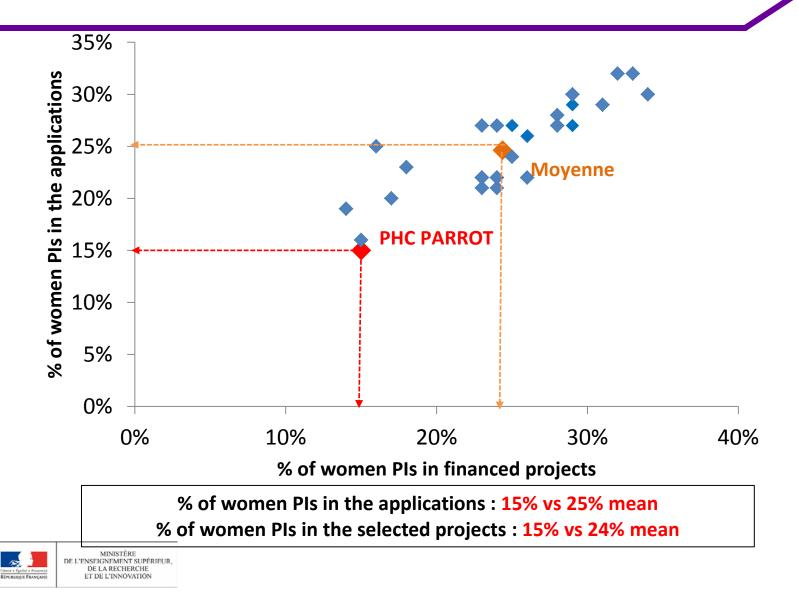
FRENCH PIS (PRINCIPAL INVESTIGATORS) : STATUS

Previous professional status (at the beginning of the project)

DE LA RECHERCHE ET DE L'INNOVATION **Current professional status**

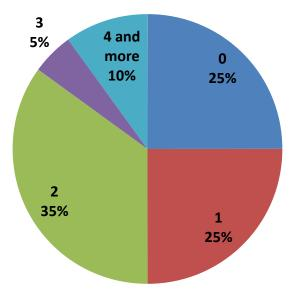


IMPLICATION OF WOMEN (FRANCE) (COMPARISON BETWEEN 27 DIFFERENT BILATERAL PROGRAMMES)



PARTICIPATION OF FRENCH YOUNG RESEARCHERS

Number of PhD students

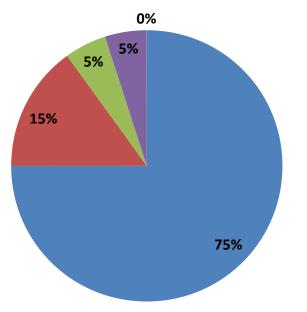


75% of projects involve at least one PhD student



MINISTÈRE DE L'ENSEIGNEMENT SUPÉRIEUR DE LA RECHERCHE ET DE L'INNOVATION

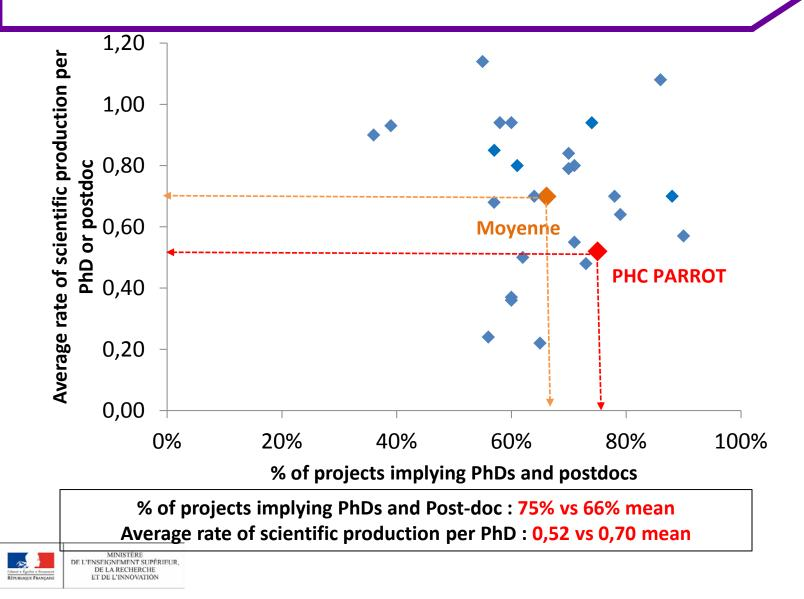
Number of postdoctoral researchers



25% of projects involve at least one postdoctoral researcher

IMPLICATION OF PhDs

(COMPARISON BETWEEN 27 DIFFERENT BILATERAL PROGRAMMES)



MOBILITY

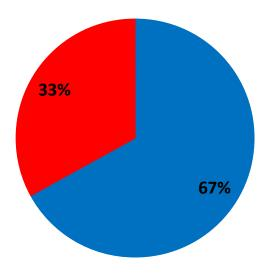


MINISTÈRE DE L'ENSEIGNEMENT SUPÉRIEUR, DE LA RECHERCHE ET DE L'INNOVATION



MOBILITY : GENDER DISTRIBUTION

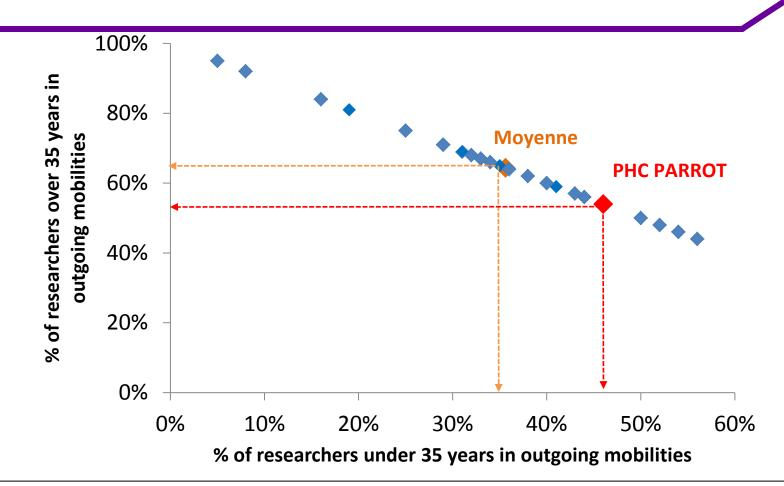
France → Estonia







MOBILITY FRANCE – ESTONIA (COMPARISON BETWEEN 27 DIFFERENT BILATERAL PROGRAMMES)

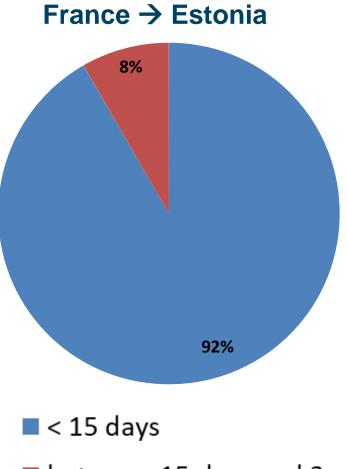


% of french young researchers in outgoing mobilities : 46% vs 36% mean





MOBILITY : DURATION





MINISTÈRE DE L'ENSEIGNEMENT SUPÉRIEUR, DE LA RECHERCHE ET DE L'INNOVATION between 15 days and 3 months

SCIENTIFIC PRODUCTION



MINISTÈRE DE L'ENSEIGNEMENT SUPÉRIEUR, DE LA RECHERCHE ET DE L'INNOVATION



SCIENTIFIC OUTPUT (1/2)

Number of funded projects in the survey: **20**

EPUBLIQUE FRANCAL

0% 0% 0% 6% 5% 5% 0% 12% 6% 10% 10% 6% 23% 20% 20% 5% 0% 47% 25% Mathematics Physics Marine/Earth/Planet Sciences Chemistry Humanities Biology and Health Social Sciences Engineering Sciences Information Technology Agronomy/Ecology MINISTÈRE DE L'ENSEIGNEMENT SUPÉRIEUR DE LA RECHERCHE ET DE L'INNÓVATIÓN

Percentage of copublications

SCIENTIFIC OUTPUT (2/2)

Data from 20 funded projects

| | Number of financed projects in the survey | Average number of co-publications per project |
|------------------------------|---|---|
| Mathematics | 0 | 0 |
| Physics | 1 | 2 |
| Marine/Earth/Planet Sciences | 2 | 0 |
| Chemistry | 4 | 1 |
| Biology and Health | 5 | 1,6 |
| Humanities | 1 | 1 |
| Social Sciences | 0 | 0 |
| Engineering Sciences | 4 | 0,3 |
| Information Technology | 2 | 0 |
| Agronomy / Ecology | 1 | 1 |
| TOTAL | 20 | 0,9 |

Overall average annual number of coproduction per project : 0,45 vs 0,9 mean

45% of funded projects led to one co-publication at least vs 64% mean

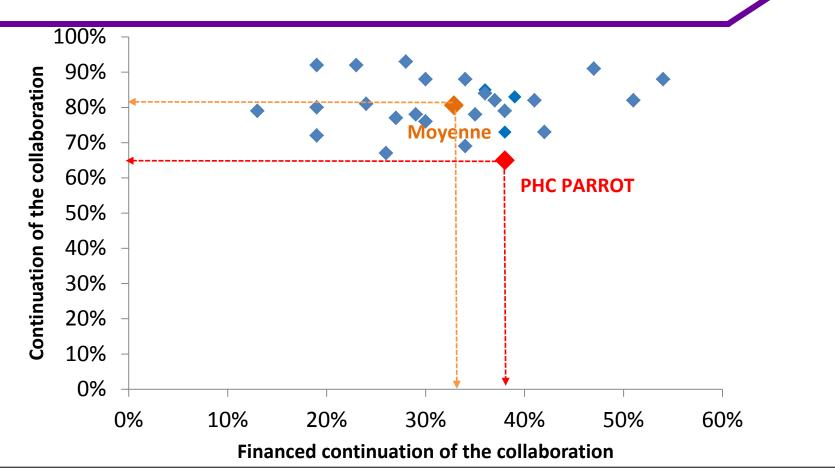


WHAT HAPPENS AFTER A PARROT PROJECT ?



MINISTÈRE DE L'ENSEIGNEMENT SUPÉRIEUR, DE LA RECHERCHE ET DE L'INNOVATION

CONTINUATION OF THE COLLABORATION (1/5) (COMPARISON BETWEEN 26 DIFFERENT BILATERAL PROGRAMMES)



Continuation of the collaboration : 65% vs 81% mean Continuation of the collaboration with other sources of subvention : 38% vs 33% mean



CONTINUATION OF THE COLLABORATION (2/5)

65% of the collaborations continued after the Parrot project

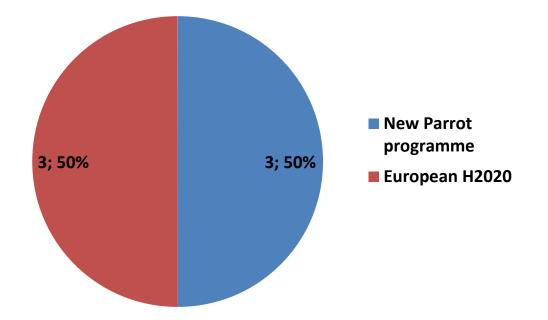
| Which activities? | |
|--|-----|
| Collaborative research | 92% |
| Co-publications | 54% |
| Researchers mobility | 54% |
| Joint participation to conferences | 38% |
| Co-organisation of scientific events | 15% |
| PhD mobility | 8% |
| Joint participation to PhD thesis jury | 0% |
| Others | 0% |





CONTINUATION OF THE COLLABORATION (3/5)

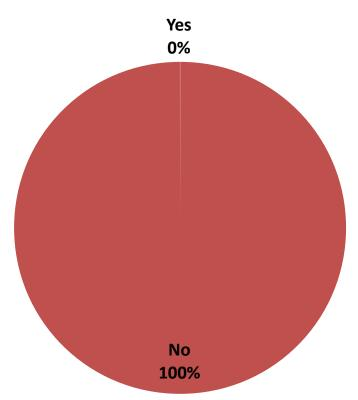
What kind of funded collaborations after the Parrot project ?





CONTINUATION OF THE COLLABORATION (4/5)

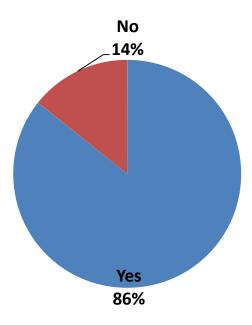
Has the Parrot project led to the set-up of joint structures?







Has the French-Estonian collaboration involved new partners?



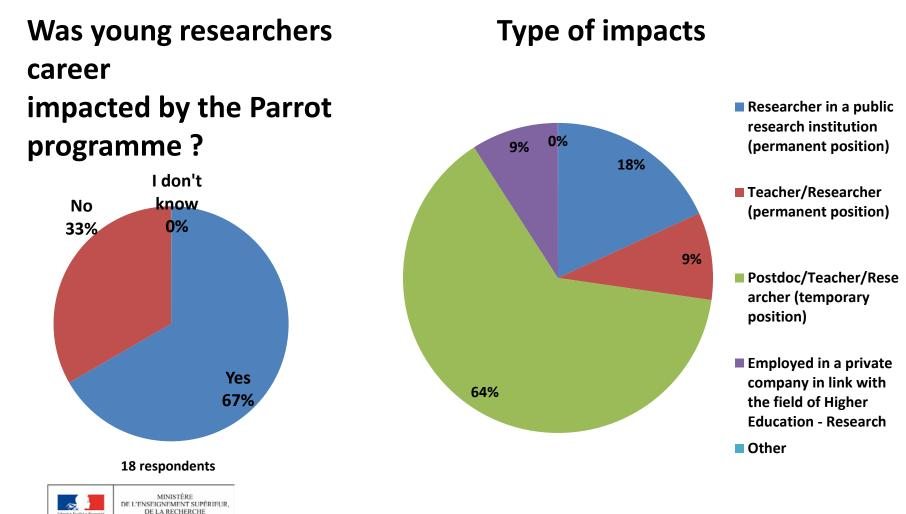






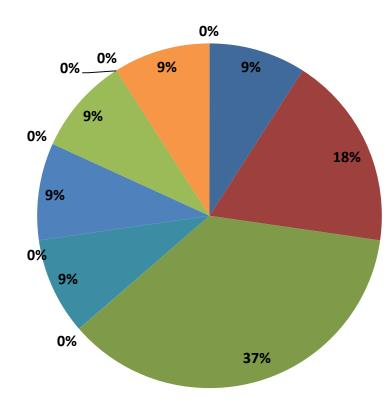
ET DE L'INNÓVATIÓN

IMPACT ON YOUNG RESEARCHERS' CAREER (1/2)



IMPACT ON YOUNG RESEARCHERS' CAREER (2/2)

Type of impacts

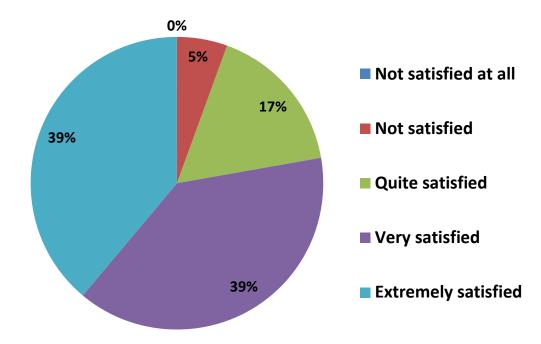


- Post PhD in France
- Post PhD in Estonia
- Post PhD in another country
- Teacher-researcher in France
- Teacher-researcher in Estonie
- Teacher-researcher in another country
- Researcher in an public research institution in France
- Researcher in an public research institution in Estonie
- Researcher in an public research institution in another country
- Employed in a private company in link with the field of Higher Education-Research in France
- Employed in a private company in link with the field of Higher Education-Research in Estonia
- Employed in a private company in link with the field of Higher Education-Research in another country
- Other

MINISTÈRE DE L'ENSEIGNEMENT SUPÉRIEUR, DE LA RECHERCHE ET DE L'INNOVATION

GENERAL OPINION OF FRENCH PIS ON THE PROGRAMME

95% of French principal investigators are satisfied





GENERAL OPINION OF FRENCH PIS ON THE PROGRAMME (2/3) POSITIVE COMMENTS

SURVEY OF 18 RESPONSES

| Strengths of this program | Number of occurencies | % |
|---|-----------------------|-----|
| Easy implementation (administrative flexibility) | 9 | 45% |
| Simplicity of the application process | 7 | 35% |
| Allows exchanges which allow a scientific production | 5 | 25% |
| Allows the mobility of the researchers | 3 | 15% |
| Allows an international scientific collaboration | 3 | 15% |
| Allows the training of the young researchers | 3 | 15% |
| Financial means sufficient for the expenditure of mobility | 3 | 15% |
| Good scientific appreciation compared to the financial investment | 0 | |
| Allows a knowledge of the country partner | 0 | |
| Is used as starting for raising other funds | 0 | |
| Duration of mobilities adapted to the needs | 0 | |
| Transparency of the methods for selecting the projects | 0 | |
| Sufficiently long duration of the projects | 0 | |
| Others | 0 | |
| Total number of occurencies | 33 | |





GENERAL OPINION OF FRENCH PIS ON THE PROGRAMME (3/3) NEGATIVE COMMENTS

SURVEY OF 15 RESPONSES

| Weaknesses of this program | Number of occurencies | % |
|--|-----------------------|-----|
| No funding of the operation and capital expenditures | 4 | 20% |
| Financial means insufficient for the expenditure of mobility (per diem) | 4 | 20% |
| Financial means insufficient for the expenditure of mobility (transport) | 4 | 20% |
| Too short duration of the projects | 3 | 15% |
| Too short duration of mobilities | 2 | 10% |
| Other | 2 | 10% |
| Difficult perpetuation of collaboration | 1 | 5% |
| Administrative heaviness of the missions management | 1 | 5% |
| Lack of transparency on the methods of projects selection | 0 | |
| Insufficient communication on the evaluation's results | 0 | |
| Too low number of mobilities | 0 | |
| Heaviness of the process of applications | 0 | |
| Too long duration of mobilities | 0 | |
| Total number of occurencies | 21 | |



PRELIMINARY CONCLUSIONS

Preliminary conclusions suggest that the funding scheme has efficiently contributed to create (or to maintain) fruitful and long-term cooperation, despite the relatively low financial support, which is to be considered as "seed money".



75 % of the projects involve at least one PhD

- Excellent result for the number of young researchers involved in the copublications (75% vs 66%)
- 50 % of the collaborations were pursued through an European programme
- Overall average annual number of coproduction per project is low (0,45 vs 0,9)
- Average rate of scientific production per PhD/post doc is low (0,52 vs 0,70)
- Only 25% of the projects involve a post doc student
- French PIs young researchers represent only 16 % of laureates
 - Too low implication of women researchers
- Parrot programme should be an opportunity to initiate new collaborations (only 25%)



PRELIMINARY RECOMMENDATIONS

RECOMMENDATIONS

- Promote the programme to increase submissions
- Promote REAL new cooperations
- Promote co-publications (55% of projects with no co-publications)
- Promote number of co-publications per project



French national ministries (MESRI / MEAE) will provide a complete analysis of the survey. It will be sent to the recipients of the funding and participants in this symposium.

CONTACTS

robert.gardette@recherche.gouv.fr guillaume.ravier@recherche.gouv.fr christophe.delacourt@recherche.gouv.fr

Thank you for your attention

